Competitiveness of Latvian Agri-business in Regional Context

A.Krieviņa, LUA, LSIAE I.Leimane, LUA, LSIAE A. Miglavs, dr.oec., LSIAE

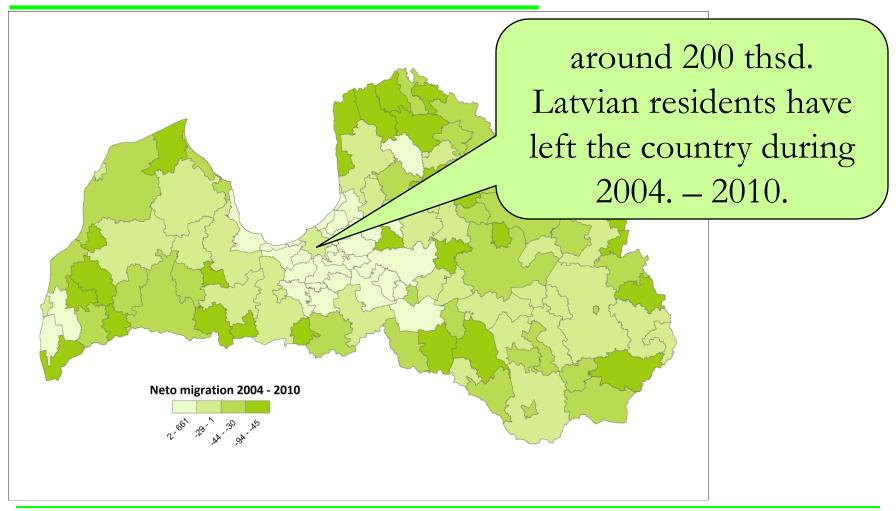
March 29, 2012 Tallinn, Estonia







Migration - serious threat to the economical, social and demographical development of Latvia

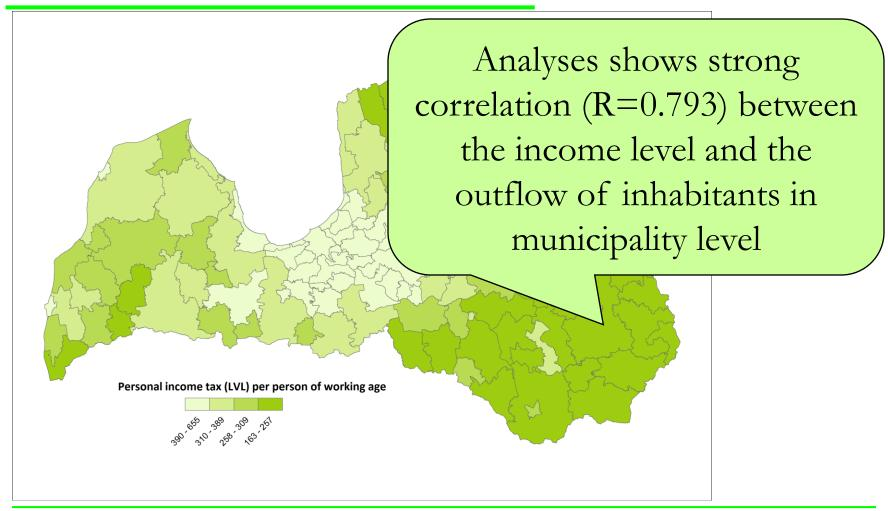








Level of income in municipality

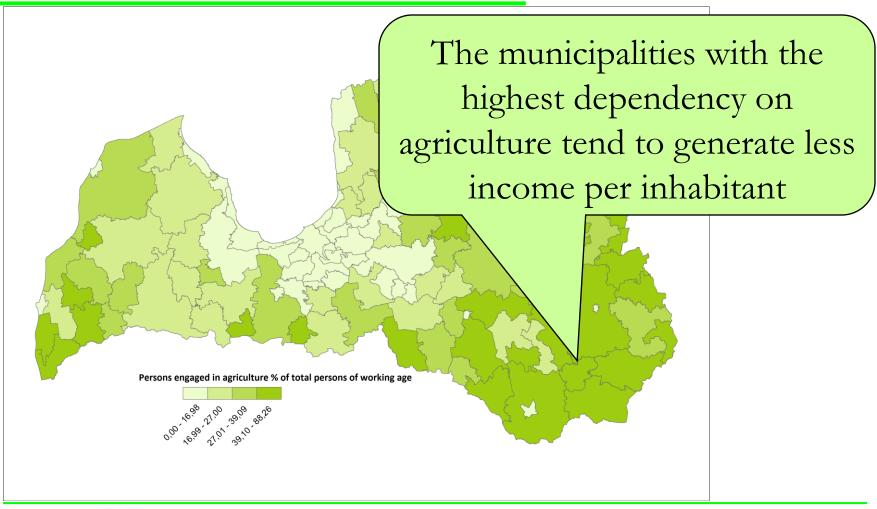








Dependency on agriculture









Regional ranging of migration related indicators in Latvia

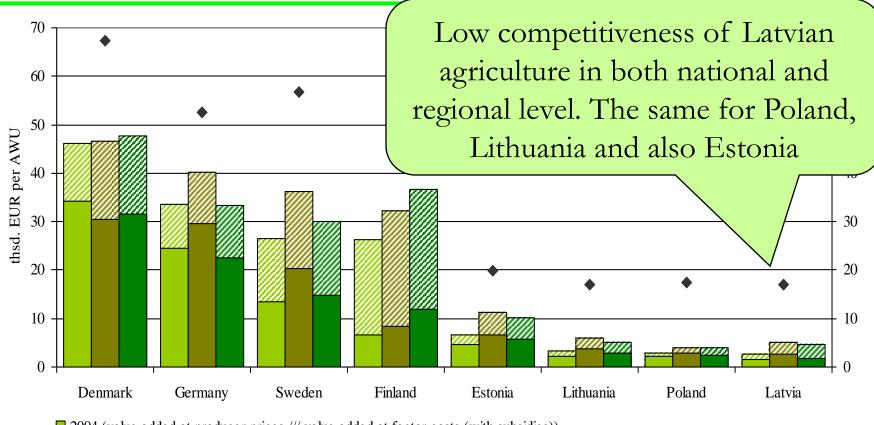
Regions by					
Migration intensity 2004-2010	Population density	share in the total agricultural employment	share in the total agricultural value added	value added per AWU in agriculture	share of market oriented farms from total number of farms
Latgale	Riga	Latgale	Zemgale	Zemgale	Zemgale
Vidzeme	Pieriga	Vidzeme	Vidzeme	Pieriga	Pieriga
Kurzeme	Zemgale	Zemgale	Kurzeme	Kurzeme	Kurzeme
Riga	Latgale	Kurzeme	Pieriga	Vidzeme	Vidzeme
Zemgale	Kurzeme	Pieriga	Latgale	Latgale	Latgale
Pieriga	Vidzeme	Riga	Riga	n.d.	n.d.







Value added indicators of agriculture in the Baltic Sea region countries 2004-2009



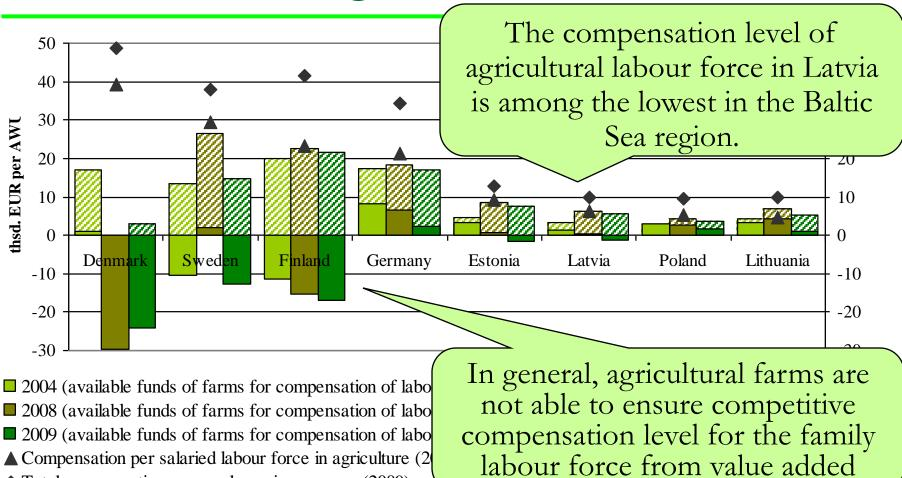
- 2004 (value added at producer prices /// value added at factor costs (with subsidies))
- 2008 (value added at producer prices /// value added at factor costs (with subsidies))
- 2009 (value added at producer prices /// value added at factor costs (with subsidies))
- ◆ Total value added per employed person in economy (2009)







Compensation level of agricultural labour force in the Baltic Sea region countries in 2004-2009



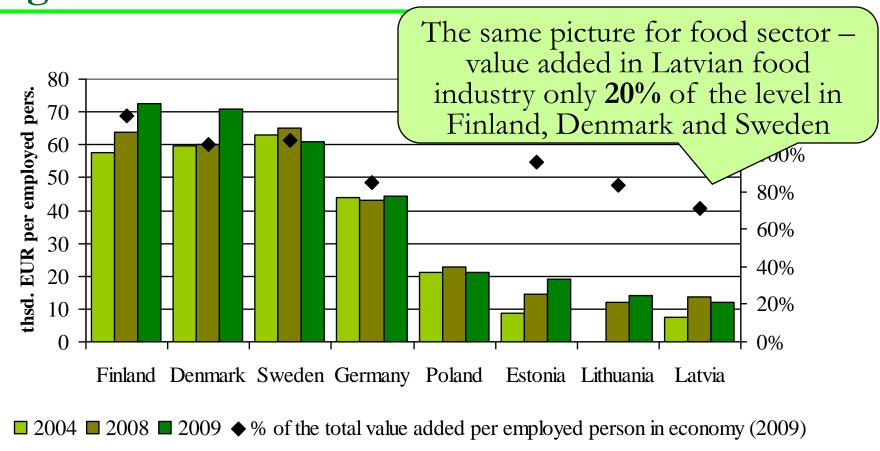






◆ Total compensation per employee in economy (2009)

Value added of food industry in the Baltic Sea region countries in 2004-2009

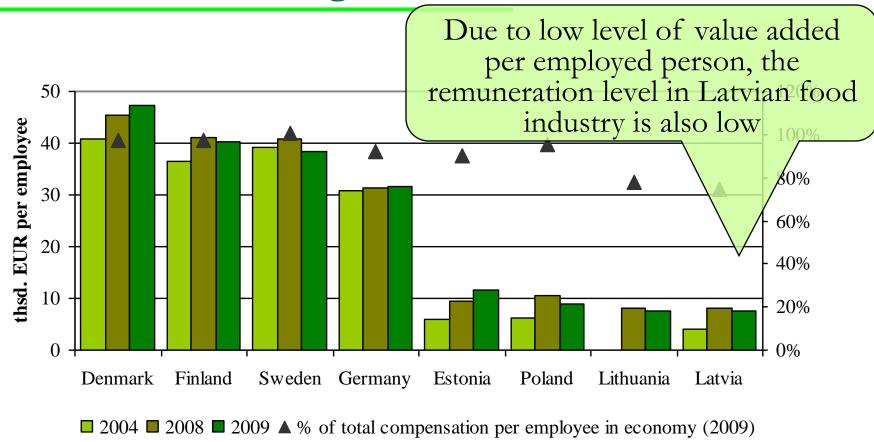








Compensation level of food industry labour force in the Baltic Sea region countries in 2004 -2009

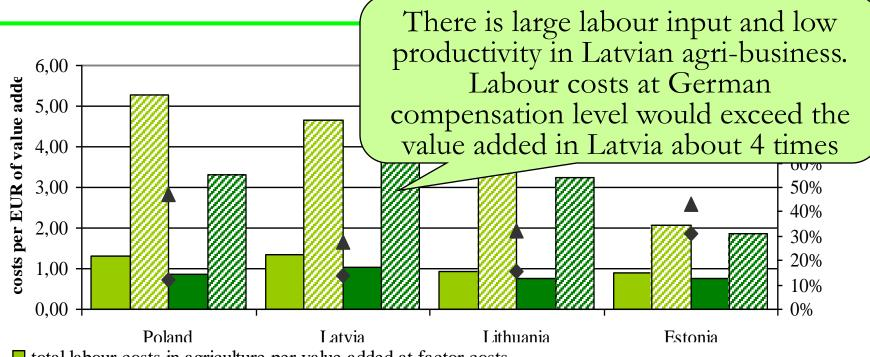








Labour cost and labour input indicators in Poland, Latvia, Lithuania and Estonia in 2009



- total labour costs in agriculture per value added at factor costs
- ☑ total labour costs in agriculture at the German compensation level per value added at factor costs
- total labour costs in food industry per value added at factor costs
- total labour costs in food industry at the German compensation level per value added at factor costs
- ◆ labour input at the German productivity as % of the current labour input in agriculture
- ▲ labour input at the German productivity as % of the current labour input in food industry







Conclusions

- To improve the competitiveness of Latvian agri-business in attracting labour force, considerable improvement in labour productivity is inevitable.
- Due to high employee density, the possible further expansion of Latvian agri-business will be able to absorb only a small part of the labour force released by the productivity growth, and the further decrease in labour force input is expected.
- Therefore the growth of the agri-business competitiveness can become at the same time a potential source of further rural depopulation in Latvia.







Thank you for attention!

Agreement Nr. 2009/0180/1DP/1.1.2.1.2/09/IPIA/VIAA/017, contract Nr. 04.4-08/EF2.PD.29









